
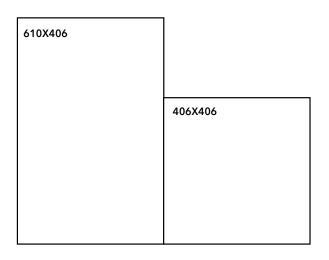
## stone by El



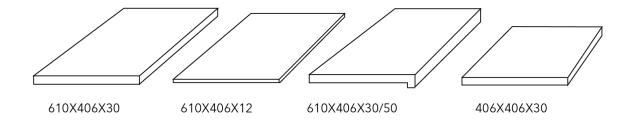
## **Mocha Silver**

NATURAL STONE



Mocha Silver Limestone is characterized by a more closed and soft grain, with less presence of fossils giving greater emphasis to its color.

## **Available formats & finishes**



TYPE	FORMAT	FINISH	WEIGHT PER m <sup>2</sup>	m <sup>2</sup> PER PALLET
TILE	610X406X12	SANDBRUSHED & TUMBLED	31.2	39.63
PAVER	610X406X30	SANDBRUSHED & TUMBLED	76.5	16.34
PAVER	406X406X30	SANDBRUSHED & TUMBLED	76.5	10.88
DROPEDGE	610X406X30/50	SANDBRUSHED & TUMBLED	21.7	50

Additional formats and finishes can be produced for custom

## **Test Analysis**

TEST	RESULT
REAL DENSITY	2522 Kg/m³
ABSORPTION BY VOLUME	5.05 %
UNIAXIAL COMPRESSIVE STRENGTH DRY CONDITION	79.8 MPa
UNIAXIAL COMPRESSIVE STRENGTH WET CONDITION	47.9 MPa
FLEXURAL STRENGTH UNDER CONCENTRATED LOAD	11.1 MPa
BREAKING LOAD	1633 N
WEIGHT	2.6 m³ per T

Europe Imports stone products are researched at length to ensure only the highest of quality stone is produced and distributed. All our stone selections are of the highest density and formats are produced with only a +/- 1mm tolerance. We work incredibly closely with our quarries and suppliers in the block selection process and have quality assurances in place throughout the process.



Sealing natural stone is essential in ensuring the longevity of the product. Europe Imports recommend the Chemforce Stain-Protector premium impregnating sealer.